# PARTS ASSEMBLIES FOR Bonis Models: SL-64, SP-65, SB-66



CAUTION: Order by part number only. When ordering parts, kindly state Serial and Model Numbers of Machine.


The Serial Number is stamped on the left top edge of main frame. The Model Number is printed on name plate on top cover.

## **MAIN FRAME ASSEMBLY**

Part No.

Description

Part No.	Description	
4-SL-A	Machine Guide Bracket	1
4-\$L-B	Guide Bracket	SOLD AS
4-SL-C	Cord Guide For String Lasting	COMPLETE
50	Cord Guide	UNIT
214	Guide Bracket Screw (	#4-SL-A-B-C
705	Over Head Bracket Screws	
706	Bracket Screw Washers	
1-T	Main Frame	
3-SL	String Lasting Gauge	
4-SL-A-B-C/705/706.	. String Lasting Gauge fitted	
18-R	Rear Wheel - Steel (27 teeth)	
18-R-SAW	Sawtooth - Steel Wheel (Models SL64, SP65 & SB-6	36)
19-SL	Feed Disc Arm Complete With Pins	, ,
21	Pressure Lever	
22	Chain	
24	Belt Wheel	
29-B-T	Main Shaft Bushing Long – Bronze	
31-B-T	Main Shaft Bushing Short – Bronze (3/8" shaft)	
51	Cut-off Knife Bracket	
51-A	Knife Bracket Screw	
52	Cut-off Knife Blade	
105-51	Main Shaft for SL-64 (3/8" & 1/2" diam.)	
108-A	Top Arm Pin	
108-B	Bottom Arm Pin	
128	Top Cover Thread Guides (2) Req'd	
129		
133-B	Tension Disds (2) Req'd	
157	Top Cover Tension Spring	
158	Pressure Lever Spring	
	Pressure Lever Shaft	
201-L	Feed Shaft Screw – Long (2) Req'd	
201-L	Pressure Lever Shaft Screw - Long	
202	Set Screws (4) Req'd	
203	Belt Wheel Screw	
213	Tension Post	
219-S	Arm Pinch Screw	
221	Front Cover Screws (2) Req'd	
224	Feed Shaft Screw Nuts (2) Req'd	
230	Work Guide Set Screw	
248	Main Shaft Bushing Set Screws (2) Req'd	
250	Pressure Lever Adjusting Screw Nuts (2) Req'd	
259	Pressure Lever Adjusting Screw	
259-8	Arm Adjusting Screw For Stopper	
405	Top Cover Hinge Screws (8) Req'd	
409From	ո <mark>ନାହ୍ୟାଧିନା y GPS (P) ellen S</mark> ewing Machine & Supply Ll	LC
610	Top Cover Lock Spring	
	T 0 1" (0) D	



""FC" after Part Number Denotes "COMPLETE"

610 .....

Top Cover Lock Spring

### **GEAR & FEED FRAME ASSEMBLY**

Part No.	Description	
13-B	Feed Eccentric 13 14-B-FC	
14	Feed Connection FITTED	
15	Feed Lever Only	
15-FC	Feed Lever Fitted Complete	
17	Feed Gear (Small)	
106-B	Disc Shaft	
109	Stitch Regulating Stud	
110	Stitch Regulating Stud Nut	
1*1	Stitch Regulating Block	
112	Stitch Indicator	
123	Feed Lever Washer	
132	Feed Disc Shaft Spring	
202	Set Screws	
209	Feed Lever Screw	
211	Feed Dog Driving Screw	
228	Stitch Stud Nut	
234	Feed Eccentric Pin	
416	Feed Gear Only	
416-FC	Right Side Feed Gear Complete	
417	Feed Gear Shaft	
418	Feed Gear Shaft Washer	
419	Feed Gear Ring - Left and Right Side of Gear.	
420	Feed Gear Cam	
421	Feed Gear Roller	
423	Feed Gear Roller Pin	
424	Feed Gear Roller Spring	
425	Feed Gear Plate	
426	Feed Gear Plate Screws	
427	Feed Gear Cam Set Screws	
433	Feed Retaining Drum Plate Shoulder Screw	
628	Feed Retaining Drum	
629	Feed Retaining Drum Cam	
630	Feed Retaining Drum Plate	
630-FC	Left Side Feed Retaining Drum Complete	
Right Side Feed G	Gear uses same numbers on screws.	

roller springs, pins and cams

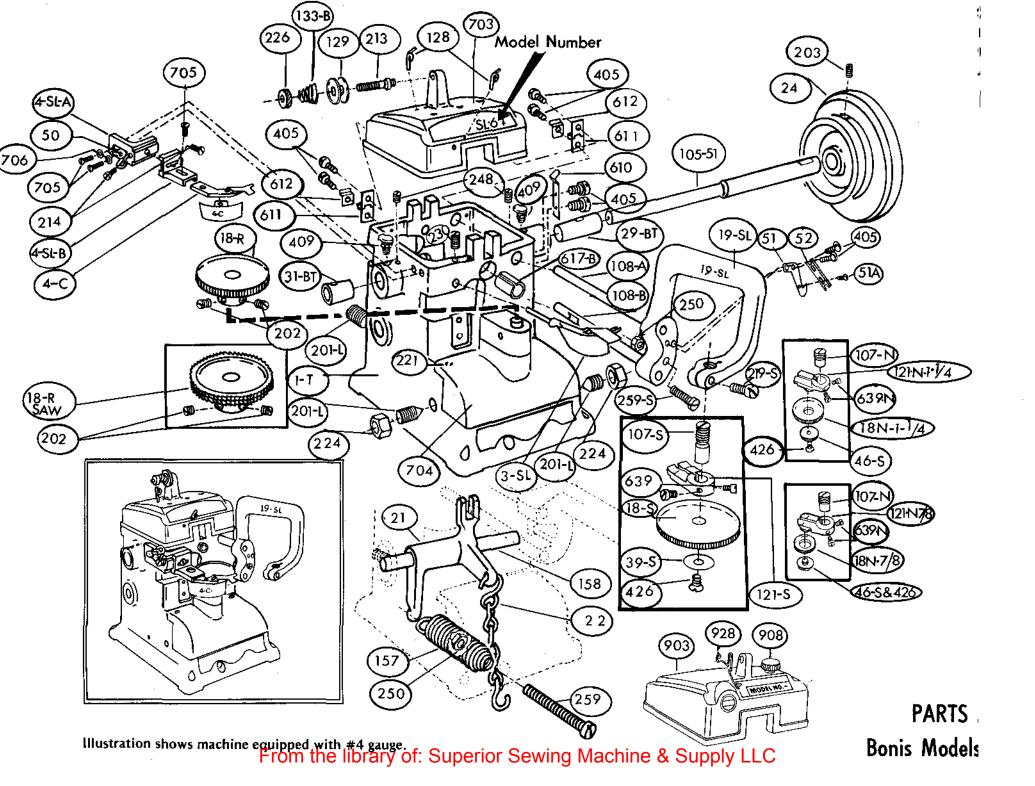
\*"FC" after Part Number Denotes "COMPLETE"

Special Gauges for Special Work are Available upply LLC

#### **NEEDLE BAR ASSEMBLY**

Part No.	Description
7-B-51	Needle Bar Yoke Eccentric
113-T	Needle Bar
115-T	Needle Bar Tension Plate
119	Needle Clamp
134	Needle Bar Tension Spring
202	Yoke Eccentric Set Screw (2) Req'd
206	Needle Bar Yoke Adjustable Bracket Screws
215	Needle Bar Tension Plunger
216	Needle Bar Tension Plunger Nut
217	Needle Bar Tension Plate Screw
218	Needle Bar Yoke Pinch screws
227	Needle Clamp Screw
234	Yoke Eccentric Set Pin
466-51	Needle Bar Yoke (UNIT 466-51-FC)
467	Needle Bar Yoke Support Shaft
468	Needle Bar Yoke Support Shaft Lock Nut
469	Needle Bar Yoke Adjustable Bracket
617-B	Needle Bar Bushing
Needle Bonis Sys	tem H and F-292

\*"FC" after Part Number Denotes "COMPLETE"



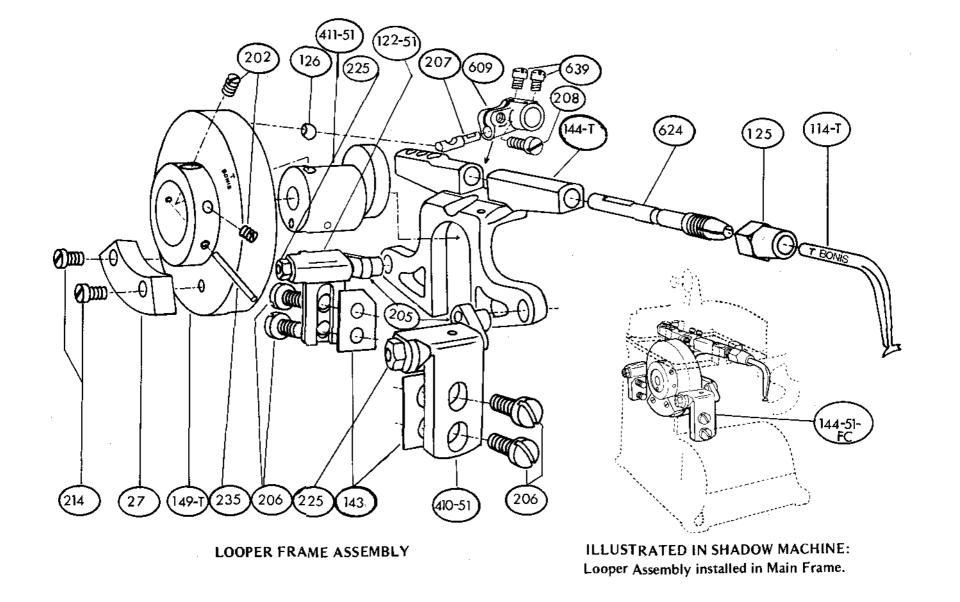
#### LOOPER FRAME ASSEMBLY

Part No.	Description
27	Balance Weight
114-T	Looper
122-51/205/225 .	Back Rocker Fitted Complete With Stud
125	Hexagon Looper Chuck Shell
126	Looper Oscillating Roller
143	Rocker Packing (Specify thickness: .004, .006, .010, .020)
144-T	Looper Frame
144-T-FC	Looper Frame Complete Unit Fitted With Cam
149-T	Oscillating Carn
202	Eccentric Set Screws
205	Looper Frame Rocker Stud
206	Looper Frame Rocker Bracket Screws
207	Looper Cam Roller Stud
208	Looper Oscillating Roller Stud Set Screw
214	Balance Weight Screws (2) Req'd
225	Looper Frame Front Rocker Nut
225	Looper Frame Back Rocker Nut
235	Looper Eccentric Pin
410-51/422/205/225.	Complete Front Rocker With Stud - Illustrated
411-51	Looper Frame Hardened Steel Eccentric
609	Looper Oscillating Arm (Complete Unit #609-FC)
624	Looper Shaft
639	Looper Oscillating Arm Pinch Screws

Description

Dark NA

#### \*"FC" after Part Number Denotes "COMPLETE"

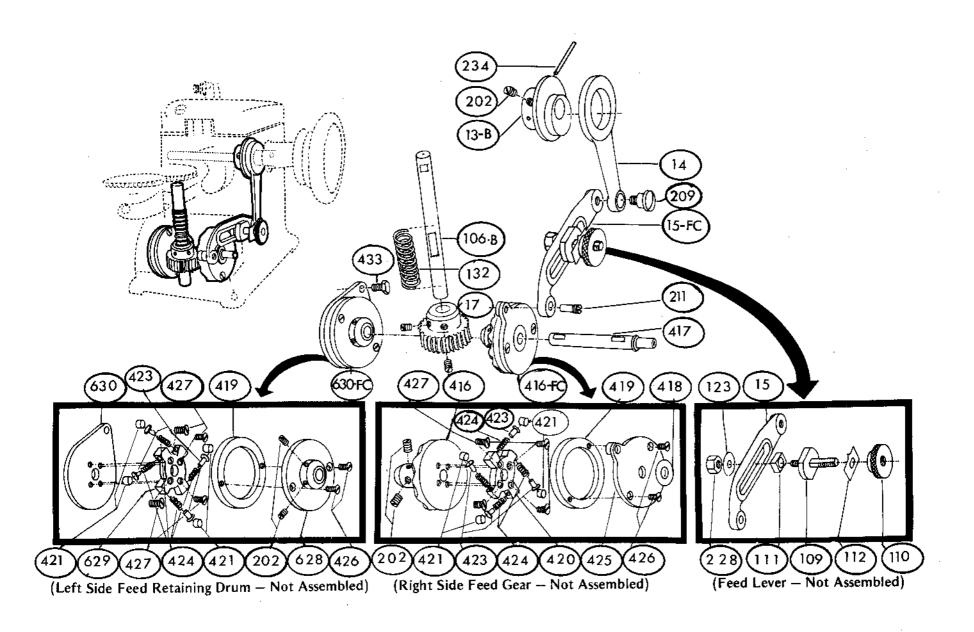


#### **BONIS BROS. SEWI**

111 West 26th Street, New Yo

Cable Ac

Te Fax: ⊦

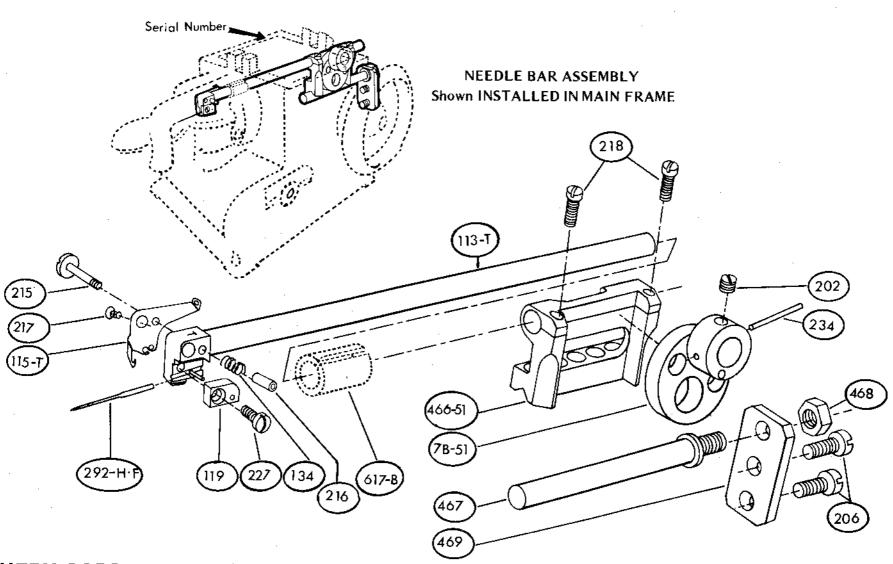


ILLUSTRATED IN SHADOW MACHINE—GEAR AND FEED

ASSEMBLY INSTALLED IN MAIN FRAME—COMPLETE
From the library of: Superior Sewing Machine & Supply LLC

CAUTION: When ordering parts, kindly state serial number and Model of Machine.

Lift top cover. . . serial number is stamped on left rear corner of main frame. Model number is stamped on metal label attached on top cover.



CHINERY CORP.

01 • Phone 212/645-0001